Frequency Synthesizer

KSN-2065A-119+

50Ω 1989 to 2065 MHz

The Big Deal

- · Low phase noise and spurious
- · Robust design and construction
- Small size 0.80" x 0.58" x 0.15"



CASE STYLE: DK1042

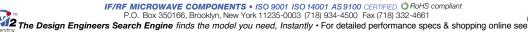
Product Overview

The KSN-2065A-119+ is a Frequency Synthesizer, designed to operate from 1989 to 2065 MHz for W-CDMA application. The KSN-2065A-119+ is packaged in a metal case (size of 0.80" x 0.58" x 0.15") to shield against unwanted signals and noise.

Key Features

Feature	Advantages
Low phase noise and spurious: • Phase Noise: -107 dBc/Hz typ. @ 10 kHz offset • Comparison Spurious: -100 dBc typ. • Reference Spurious: -118 dBc typ.	Low phase noise and spurious improve system EVM (Error Vector Magnitude).
Robust design and construction	To enhance the robustness of KSN-2065A-119+, each internal component is secured to the substrate with chip bonder, thereby eliminating the risk of tombstoning during subsequent solder reflow operations by the customer.
Small size, 0.80" x 0.58" x 0.15"	The small size enables the KSN-2065A-119+ to be used in compact designs.







Frequency Synthesizer

KSN-2065A-119+

50Ω 1989 to 2065 MHz

Features

- Integrated VCO + PLL
- · Low phase noise and spurious
- · Robust design and construction
- Low operating voltage (VCC VCO=+5V, VCC PLL=+3.3V)
- Small size 0.80" x 0.58" x 0.15"



CASE STYLE: DK1042 PRICE: \$29.95 ea. QTY (1-9)

+ RoHS compliant in accordance with EU Directive (2002/95/EC)

The +Suffix has been added in order to identify RoHS Compliance. See our web site for RoHS Compliance methodologies and qualifications.

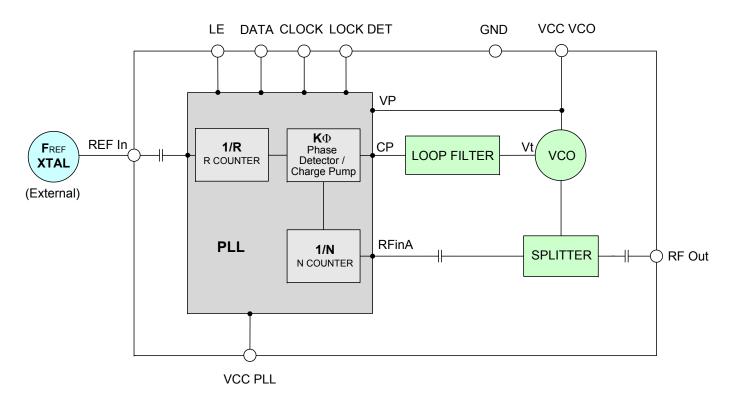
Applications

W-CDMA

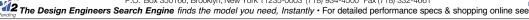
General Description

The KSN-2065A-119+ is a Frequency Synthesizer, designed to operate from 1989 to 2065 MHz for W-CDMA application. The KSN-2065A-119+ is packaged in a metal case (size of 0.80" x 0.58" x 0.15") to shield against unwanted signals and noise. To enhance the robustness of KSN-2065A-119+, each internal component is secured to the substrate with chip bonder, thereby eliminating the risk of tombstoning during subsequent solder reflow operations by the customer.

Simplified Schematic









Electrical Specifications (over operating temperature -40°C to +85°C)

Parameters		Test Conditions	Min.	Тур.	Max.	Units	
Frequency Range		-	1989	-	2065	MHz	
Step Size		-	-	200	-	kHz	
Settling Time		Within ± 1 kHz	-	40	-	mSec	
Output Power		-	+1.0	+3.5	+6.0	dBm	
		@ 100 Hz offset	-	-64	-		
		@ 1 kHz offset	-	-76	-70		
SSB Phase Noise		@ 10 kHz offset	-	-107	-98	dBc/Hz	
		@ 100 kHz offset	-	-128	-120		
		@ 1 MHz offset	-	-149	-140		
Reference Spurious Suppress	sion	Ref. Freq. 26 MHz	-	-118	-90		
Comparison Spurious Suppre	ession	Step Size 200 kHz	-	-100	-75	40.	
Non - Harmonic Spurious Sup	ppression	-	-	-90	-	dBc	
Harmonic Suppression		-	-	-27	-20		
VCO Supply Voltage		+5.00	+4.75	+5.00	+5.25	V	
PLL Supply Voltage		+3.30	+3.15	+3.30	+3.45]	
VCO Supply Current		-	-	47	54	A	
PLL Supply Current		-	-	7	14	- mA	
	Frequency	26 (square wave)	-	26	-	MHz	
Reference Input	Amplitude	1	-	1	-	V _{P-P}	
(External)	Input impedance	-	-	100	-	ΚΩ	
	Phase Noise @ 1 kHz offset	-	-	-135	-	dBc/Hz	
RF Output port Impedance		-	-	50	-	Ω	
Input Logic Lovel	Input high voltage	-	2.80	-	-	V	
Input Logic Level	Input low voltage	-	-	-	0.60	V	
Digital Lock	Locked	-	2.75	-	3.45	V	
Detect	Unlocked	-	-	-	0.40	V	
Frequency Synthesizer PLL	-	ADF4118	ADF4118				
PLL Programming		-	3-wire seria	3-wire serial 3.3V CMOS			
	F_Register	-	(MSB) X0X	(MSB) X0XXX00000X0010010010 (LSB)			
Register Map @ 2065 MHz	N_Register	-	(MSB) 100001010000101010101 (LSB)				
	R_Register	-	(MSB) 1XX	XX00000010	00001000 (L	SB)	

Absolute Maximum Ratings

9	
Parameters	Ratings
VCO Supply Voltage	6V
PLL Supply Voltage	6V
VCO Supply Voltage to PLL Supply Voltage	-0.3V to +5.5V
Reference Frequency Voltage	-0.3Vmin, VCC PLL +0.3Vmax
Data, Clock, LE Levels	-0.3Vmin, VCC PLL +0.3Vmax
Operating Temperature	-40°C to +85°C
Storage Temperature	-55°C to +100°C

Permanent damage may occur if any of these limits are exceeded



IF/RF MICROWAVE COMPONENTS • ISO 9001 ISO 14001 AS 9100 CERTIFIED ₺ RoHS compliant P.O. Box 350166, Brooklyn, New York 11235-0003 (718) 934-4500 Fax (718) 332-4661

minicircuits.com

Typical Performance Data

FREQUENCY	POWER OUTPUT			VC	VCO CURRENT			PLL CURENT		
(MHz)		(dBm)			(mA)			(mA)		
, ,	-45°C	+25°C	+85°C	-45°C	+25°C	+85°C	-45°C	+25°C	+85°C	
1989	3.25	3.57	3.51	44.55	46.74	47.89	5.98	7.61	8.84	
1995	3.23	3.57	3.50	44.53	46.72	47.87	5.98	7.61	8.84	
2005	3.09	3.47	3.40	44.51	46.68	47.83	5.97	7.60	8.84	
2015	2.96	3.31	3.24	44.49	46.65	47.80	5.99	7.63	8.87	
2025	2.94	3.25	3.16	44.48	46.63	47.77	5.98	7.61	8.86	
2035	3.03	3.29	3.19	44.46	46.62	47.74	6.00	7.63	8.88	
2045	3.15	3.39	3.28	44.45	46.60	47.71	5.99	7.62	8.87	
2055	3.30	3.52	3.40	44.44	46.58	47.67	5.98	7.61	8.86	
2065	3.39	3.63	3.50	44.42	46.56	47.65	6.00	7.63	8.88	

FREQUENCY	HARMONICS (dBc)								
(MHz)		F2		F3					
, ,	-45°C	+25°C	+85°C	-45°C	+25°C	+85°C			
1989	-38.14	-39.42	-35.78	-25.97	-27.64	-30.02			
1995	-38.26	-39.28	-35.82	-26.37	-27.64	-30.15			
2005	-37.64	-38.53	-35.33	-26.29	-27.68	-30.28			
2015	-36.73	-37.60	-34.41	-26.41	-27.97	-30.23			
2025	-36.49	-37.47	-34.52	-25.39	-27.21	-29.90			
2035	-35.77	-37.21	-34.57	-25.36	-26.49	-28.94			
2045	-35.11	-36.76	-34.29	-25.27	-26.73	-29.42			
2055	-35.15	-36.81	-34.59	-24.39	-25.87	-28.44			
2065	-34.92	-36.90	-35.01	-24.76	-25.90	-28.77			



FREQUENCY	PHASE NOISE (dBc/Hz) @OFFSETS							
(MHz)			+25°C					
, ,	100Hz	1kHz	10kHz	100kHz	1MHz			
1989	-64.00	-76.96	-106.81	-128.93	-149.18			
1995	-62.99	-77.61	-107.04	-128.78	-149.12			
2005	-62.91	-77.38	-106.65	-128.73	-149.08			
2015	-62.22	-75.55	-106.49	-128.46	-148.74			
2025	-64.93	-76.22	-105.90	-128.55	-148.82			
2035	-65.29	-76.04	-105.74	-128.48	-148.31			
2045	-64.63	-74.59	-106.06	-128.16	-147.98			
2055	-62.42	-74.53	-106.14	-128.02	-148.03			
2065	-62.07	-75.88	-105.60	-127.74	-147.69			

FDFOUENCY	PHASE NOISE (dBc/Hz) @OFFSETS							
FREQUENCY (MHz)		-45°C						
, ,	100Hz	1kHz	10kHz	100kHz	1MHz			
1989	-66.40	-76.45	-106.86	-129.81	-150.09			
1995	-67.20	-76.22	-106.75	-129.60	-149.85			
2005	-63.84	-75.66	-106.55	-129.61	-150.00			
2015	-64.54	-75.51	-106.62	-129.47	-150.15			
2025	-65.22	-75.99	-106.50	-129.62	-149.84			
2035	-65.66	-75.49	-106.20	-129.37	-149.92			
2045	-63.76	-75.36	-106.18	-129.18	-150.04			
2055	-64.50	-76.25	-106.02	-129.15	-149.60			
2065	-63.31	-75.78	-105.85	-129.12	-149.60			

EDECHENCY	PH	PHASE NOISE (dBc/Hz) @OFFSETS							
FREQUENCY (MHz)	+85°C								
, ,	100Hz	1kHz	10kHz	100kHz	1MHz				
1989	-61.46	-77.11	-105.46	-127.75	-147.59				
1995	-63.33	-76.08	-105.46	-127.46	-147.88				
2005	-61.76	-77.20	-104.96	-127.30	-147.48				
2015	-63.56	-76.07	-105.01	-127.18	-147.46				
2025	-68.89	-75.78	-104.77	-126.99	-147.33				
2035	-64.96	-75.73	-104.39	-126.78	-146.90				
2045	-64.28	-75.87	-104.28	-126.51	-146.44				
2055	-63.83	-76.15	-103.58	-126.32	-146.34				
2065	-60.43	-74.28	-103.65	-125.90	-146.06				



COMPARISON SPURIOUS ORDER	COMPARISON SPURIOUS @Fcarrier 1989MHz+(n*Fcomparison) (dBc) note 1			COMPARISON SPURIOUS @ Fcarrier 2027MHz+(n*Fcomparison) (dBc) note 1			COMPARISON SPURIOUS @Fcarrier 2065MHz+(n*Fcomparison) (dBc) note 1		
n	-45°C	+25°C	+85°C	-45°C	+25°C	+85°C	-45°C	+25°C	+85°C
-5	-124.84	-120.85	-123.10	-112.99	-109.57	-115.90	-128.35	-117.89	-123.56
-4	-117.64	-118.37	-119.79	-125.15	-123.72	-114.29	-128.13	-114.60	-121.28
-3	-113.64	-115.45	-119.10	-118.98	-122.40	-111.51	-119.13	-114.34	-119.45
-2	-105.89	-107.91	-110.27	-109.61	-116.14	-109.75	-112.49	-107.85	-118.06
-1	-89.01	-94.73	-98.02	-94.86	-101.94	-98.89	-104.82	-97.49	-102.70
o ^{note 2}	-	-	-	-	-	-	-	-	-
+1	-91.28	-98.46	-100.10	-97.54	-102.54	-99.68	-103.15	-100.98	-102.25
+2	-108.68	-110.13	-113.65	-115.82	-115.92	-108.39	-111.25	-111.56	-115.83
+3	-118.00	-114.12	-117.05	-123.06	-117.00	-111.86	-116.85	-112.15	-116.39
+4	-123.94	-117.42	-123.72	-126.85	-118.38	-112.89	-118.21	-117.26	-121.93
+5	-123.89	-119.10	-122.01	-114.44	-109.20	-113.39	-118.99	-116.11	-123.65

Note 1: Comparison frequency 200 kHz

Note 2: All spurs are referenced to carrier signal (n=0).

REFERENCE SPURIOUS ORDER	REFERENCE SPURIOUS @ Fcarrier 1989MHz+(n*Freference) (dBc) note 3			@Fcarrier @Fcarrier 1989MHz+(n*Freference) 2027MHz+(n*Freference)			REFERENCE SPURIOUS @ Fcarrier 2065MHz+(n*Freference) (dBc) note 3		
n	-45°C	+25°C	+85°C	-45°C	+25°C	+85°C	-45°C	+25°C	+85°C
-5	-115.33	-127.01	-125.08	-121.56	-126.79	-126.39	-124.30	-129.54	-128.99
-4	-119.47	-132.77	-126.95	-120.68	-122.79	-123.21	-122.23	-125.42	-125.45
-3	-123.74	-128.82	-129.60	-129.17	-130.52	-134.09	-127.36	-131.42	-132.50
-2	-118.48	-122.00	-118.93	-117.90	-117.43	-117.68	-117.30	-118.57	-117.24
-1	-126.28	-118.47	-115.06	-123.50	-119.45	-113.01	-120.90	-116.38	-111.22
o ^{note 4}	-	-	-	-	-	-	-	-	-
+1	-115.95	-111.68	-112.73	-113.73	-110.32	-111.50	-112.85	-112.41	-111.41
+2	-124.15	-122.17	-122.51	-122.51	-122.14	-120.45	-120.28	-121.72	-121.57
+3	-124.01	-132.51	-134.87	-130.48	-136.24	-137.77	-133.25	-141.24	-130.41
+4	-123.88	-126.70	-127.33	-123.12	-127.29	-126.40	-126.06	-131.19	-128.06
+5	-116.21	-126.22	-133.18	-121.97	-129.14	-136.33	-123.72	-127.30	-132.92

Note 3: Reference frequency 26 MHz

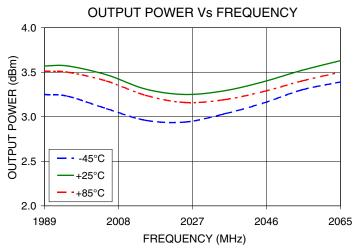
Note 4: All spurs are referenced to carrier signal (n=0).

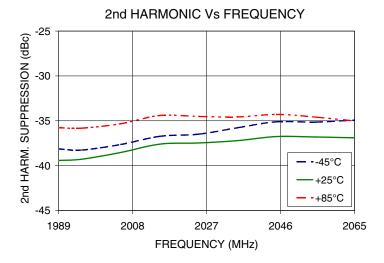


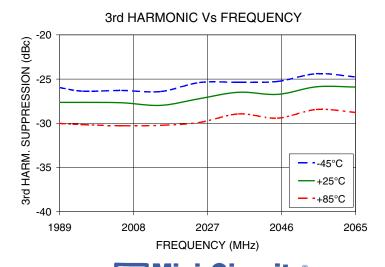
IF/RF MICROWAVE COMPONENTS • ISO 9001 ISO 14001 AS 9100 CERTIFIED ₺ RoHS compliant P.O. Box 350166, Brooklyn, New York 11235-0003 (718) 934-4500 Fax (718) 332-4661



Typical Performance Curves





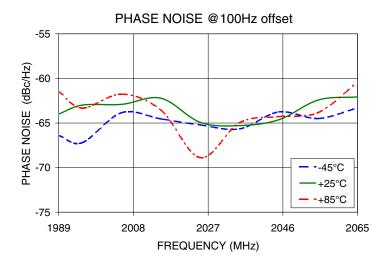


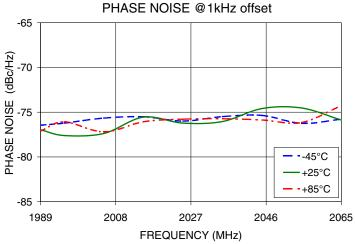
F COMPONENTS A 190 0001 190 14001 AS 0100 OFFITTING (A POR

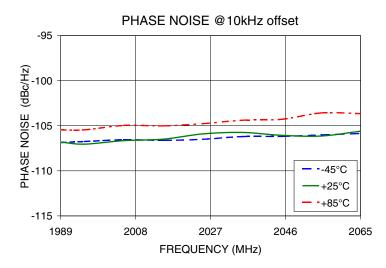
IF/RF MICROWAVE COMPONENTS • ISO 9001 ISO 14001 AS 9100 CERTIFIED O RoHS compliant
P.O. Box 350166, Brooklyn, New York 11235-0003 (718) 934-4500 Fax (718) 332-4661

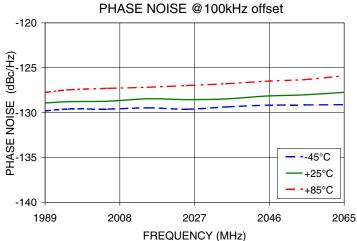
The Design Engineers Search Engine finds the model you need, Instantly • For detailed performance specs & shopping online see

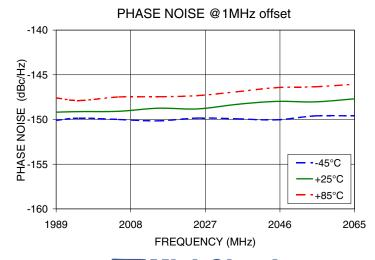












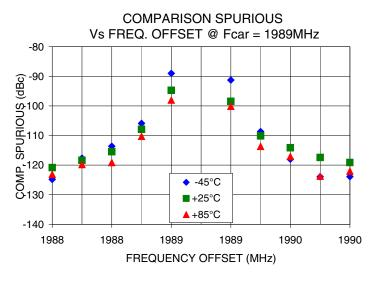
Mini-Circuits

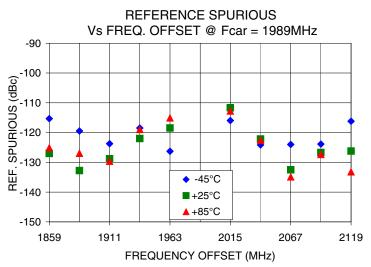
IF/RF MICROWAVE COMPONENTS • ISO 9001 ISO 14001 AS 9100 CERTIFIED ₺ RoHS compliant P.O. Box 350166, Brooklyn, New York 11235-0003 (718) 934-4500 Fax (718) 332-4661

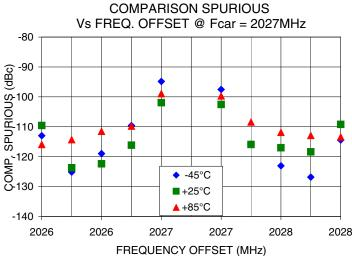
P.O. Box 350166, Brookyn, new York 11235-0005 (116) 934-4500 Fax (116) 532-4001

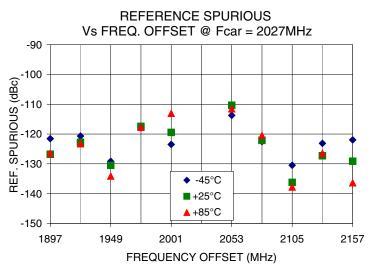
The Design Engineers Search Engine finds the model you need, Instantly • For detailed performance specs & shopping online see

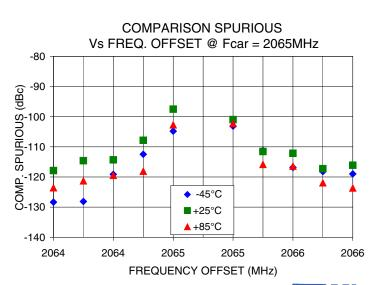


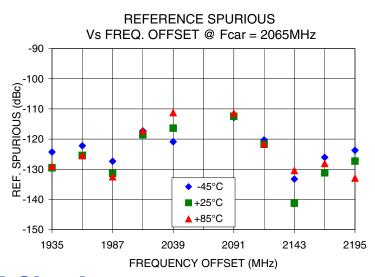












Mini-Circuits

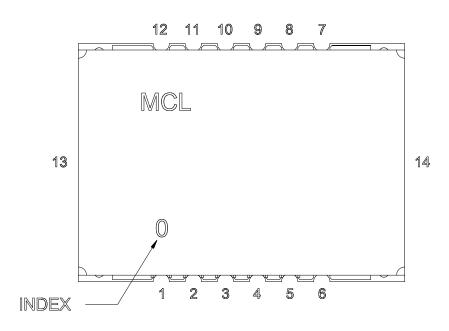
IF/RF MICROWAVE COMPONENTS • ISO 9001 ISO 14001 AS 9100 CERTIFIED [™]OPHS compliant P.O. Box 350166, Brooklyn, New York 11235-0003 (718) 934-4500 Fax (718) 332-4661

P.O. Box 350166, Brooklyn, New York 11235-0003 (718) 934-4500 Fax (718) 332-4661

The Design Engineers Search Engine finds the model you need, Instantly • For detailed performance specs & shopping online see



Pin Configuration

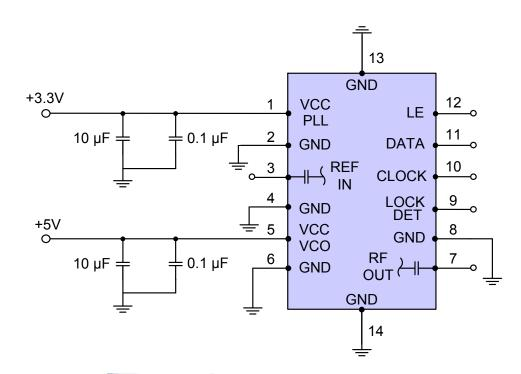


Pin Connection

Pin Number	Function
1	VCC PLL
2	GND
3	REF IN
4	GND
5	VCC VCO
6	GND
7	RF OUT
8	GND
9	LOCK DET
10	CLOCK
11	DATA
12	LE
13	GND
14	GND

Recommended Application Circuit

Note: REF IN and RF OUT ports are internally AC coupled.



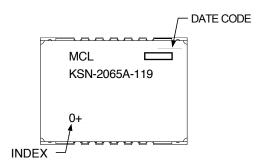


IF/RF MICROWAVE COMPONENTS • ISO 9001 ISO 14001 AS 9100 CERTIFIED O ROHS compliant
P.O. Box 350166, Brooklyn, New York 11235-0003 (718) 934-4500 Fax (718) 332-4661

The Design Engineers Search Engine finds the model you need, Instantly • For detailed performance specs & shopping online see



Device Marking



Additional Detailed Technical Information

Additional information is available on our web site. To access this information enter the model number on our web site home page.

Case Style: DK1042

Tape & Reel: TR-F28

Suggested Layout for PCB Design: PL-249

Evaluation Board: TB-567-1+

Environment Ratings: ENV03T2

